Annex to the Sustainable Finance Disclosuer Regulation

Sustainable investment

means an investment in an economic activity that contributes to an environmental or social objective, provided that the investment does not significantly harm any environmental or social objective and that the investee companies follow good governance practices.

The **EU Taxonomy** is a classification system, establishing a list of environmentally sustainable economic activities. For the time being, it does not include a list of socially sustainable economic activities. Sustainable investments with an environmental objective might be aligned with the Taxonomy or not.

Name des Produkts:

C-QUADRAT ARTS Total Return Bond

Unternehmenskennung (LEI-Code):

529900A9BPR8MV42Cl17

Ecological and/or social characteristics

Did this financial product have a sustainable investment objective?								
••		Yes	•	● ● X No				
	It made sustainable investments with an environmental objective: _%			It promoted Environmental/Social (E/S) characteristics and while it did not have as its objective a sustainable investment, it had a proportion of _% of sustainable investments				
		in economic activities that qualify as environmentally sustainable under the EU Taxo- nomy		with an environmental objective in economic activities that qualify as environmentally sustainable under the EU Taxonomy				
		in economic activities that do not qualify as environmentally sustainable under the EU Taxo- nomy		with an environmental objective in economic activities that do not qualify as environmentally sustainable under the EU Taxonomy				
		de sustainable investments with ial objective: _%	X	with a social objective It promoted E/S characteristics, but did not make any sustainable investments				



To what extent were the environmental and/or social characteristics promoted by this financial product met?

Sustainability indicators measure how the sustainable objectives of this financial product are attained

This financial product does not contribute to any environmental objective within the meaning of Art. 9 of the Taxonomy Regulation.

C-QUADRAT ARTS Total Return Bond seeks to achieve moderate capital growth.

The investment strategy of the C-QUADRAT ARTS Total Return Bond fund is actively managed and is not based on a benchmark. Rather, the aim is to generate absolute value growth over the long term

The following assets may be selected for the investment fund in accordance with InvFG.

The fund invested at least 51% of the fund's assets in units of other investment funds that are listed in accordance with Art. 8 or 9 pursuant to Regulation (EU) 2019/2088 ("Disclosure Regulation"). Units may be also be acquired in investment funds that aim to achieve a neutral or opposing performance in relation to a specific market trend.

Securities (including securities with embedded derivative instruments) were allowed to be acquired up to 49% of the fund assets. However, equities and equity-equivalent securities must not be aquired.

Derivative instruments were allowed to be used as part of the investment strategy up to 49% of the fund assets (calculated according to market prices) and for hedging purposes.

Sight deposits and callable deposits with a maximum term of 12 months were allowed to be held up to 49% of the fund assets. No minimum bank balance had to be held.

How did the sustainability indicators perform?

Indicator

Funds that are classified in accordance with Article 8 or 9 of the Disclosure Regulation **Description**

Funds that promote environmental or social characteristics and observe the principles of corporate governance or aim for sustainable investment are considered sustainable. Particular care is taken to ensure that investments are made exclusively in target funds that are classified as funds in accordance with Article or 9 of Regulation (EU) 2019/2088 on sustainability-related disclosure requirements in

the financial services sector and are promoted as such.

Methodology

Verification that the funds are classified in accordance with the Disclosure Regulation pursuant to Article 8 or 9.

Indicator

Funds classified under MiFID II

Description

Investments are made in target funds which, according to Article 2 no. 7 of Delegated Regulation (EU) 2017/565 (as amended by Delegated Regulation 2021/1253) (MiFID II) show or correspond to a combination of

(a) A Minimum proportion in environmentally sustainable investments within the meaning

of Article 2 number 1 of Regulation (EU) 2020/852;

- (b) A Minimum proportion in sustainable investments within the meaning of Article 2 number 7 of Regulation (EU) 2019/2088;
- (c) A consideration of the most significant adverse impacts on sustainability factors or a combination thereof.

Methodology

Verification that the funds comply with at least one of the requirements (a) to (c) described above under MiFID II.

ESG figures

reference period	31.12.2023
Funds that are classified in accordance with Article 8 or 9 of the Disclosure Regulation	92.76 %
Funds classified under MiFID II	15.90 %
Aligned with E/S - characteristics	92.92%
Other investments	7.08%

The EU Taxonomy sets out a "do not significant harm" principle by which Taxonomy-aligned investments should not significantly harm EU Taxonomy objectives and is accompanied by specific EU criteria.

The "do no significant harm" principle applies only to those investments underlying the financial product that take into account the EU criteria for environmentally sustainable economic activities. The investments underlying the remaining portion of this financial product do not take into account the EU criteria for environmentally sustainable economic activities.

Any other sustainable investments must also not significantly harm any environmental or social objectives.



How did this financial product consider principal adverse impacts on sustainability factors?

Themanagement according to the principal adverse impact of investment decisions on sustainability factors is not part of the investment strategy in this fund.



What were the top investments of this financial product?

Principal investments include the 15 positions in the securities portfoliowith the highest average market value across all valuation dates. The valuation dates are the last valuation dates of each month in the period under review including the reporting date. The information is given as a percentage of the average fund assets over all reporting dates.

The list includes the investments constituting the greatest proportion of investments of the financial product during the reference period which is: 01/01/2023 - 31/12/2023

Largest investments	Sector	Assets	Country
DNCA Invest - Alpha Bonds I (LU1694789378)	Other financial service activities	13.07%	Luxembourg
AB - Mortgage Income Portfolio-I2 (LU1699968225)	Trust funds and other funds	8.63%	Luxembourg
Vontobel Fund - Twentyfour Monument European Asset (LU1602255561)	Trust funds and other funds	3.89%	Luxembourg
Generali Investments SICAV - Central & Description Eastern Eur (LU0145480769)	Trust funds and other funds	3.60%	Luxembourg
iShares USD Floating Rate Bond UCITS ETF (IE00BF11F458)	Trust funds and other funds	3.04%	Ireland
Credit Suisse Lux Financial Bond Fund (LU1160526791)	Trust funds and other funds	3.01%	Luxembourg
Nordea 1-European Financial Debt Fund-BI (LU0772943501)	Trust funds and other funds	2.78%	Luxembourg
Edmond de Rothschild Fund - Emerging Credit Fund (LU1080016071)	Other financial service activities	2.10%	Luxembourg
iShares China CNY Bond UCITS ETF (IE00BKT6VQ12)	Trust funds and other funds	1.98%	Ireland
UniEuroAspirant A (LU0097169550)	Trust funds and other funds	1.97%	Luxembourg
HSBC GIF - Euro High Yield Bond IC (LU0165129072)	Trust funds and other funds	1.93%	Luxembourg
Candriam Bonds Euro High Yield-I (LU0144746509)	Trust funds and other funds	1.86%	Luxembourg
Man GLG Global Investment Grade Opportunities (IE000VA5W9H0)	Trust funds and other funds	1.76%	Ireland
Lyxor EUR 2-10Y Inflation Expectations UCITS ETF (LU1390062245)	Trust funds and other funds	1.66%	Luxembourg
Amundi Funds Strategic Bond (LU1883302660)	Trust funds and other funds	1.58%	Luxembourg



What was the proportion of sustainability-related investments?

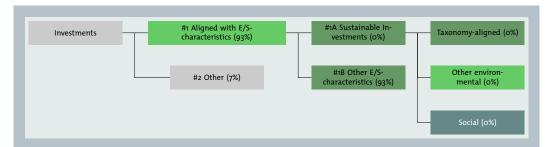
Asset allocation describes the share of investments in specific assets.

What was the proportion of sustainability-related investments?

The assets of the fund are divided into different categories in the chart below. "Investments" covers all assets that can be acquired for the fund.

Category "#1 Aligned with E/S characteristics" comprises those assets that are transacted within the framework of the investment strategy to attain the promoted ecological or social characteristics.

Category "#2 Other investments" includes, for example, derivatives, bank deposits or financial instruments for which there is not enough data to be able to assess it for the sustainable investment strategy of the fund.



#1 Aligned with E/S characteristics includes the investments of the financial product used to attain the environmental or social characteristics promoted by the financial product.

#2 Other includes the remaining investments of the financial product which are neither aligned with the environmental or social characteristics, nor are qualified as sustainable investments. The category #1 Aligned with E/S characteristics covers:

- The Subcategory #1A Sustainable covers environmentally and socially sustainable investments.
- -The sub-category #1B Other E/S characteristics covers investments aligned with the environmental or social characteristics that do not qualify as sustainable investments.

In which economic sectors were the investments made?

The average of the market values over all valuation dates per economic sector is calculated for all positions of the securities portfolio. The valuation dates are the last valuation dates of each month in the period under review, including the reporting date. The information is given as a percentage of the average fund assets over all reporting dates.

Sector	proportion
Trust funds and other funds	79.75%
Other financial service activities	18.57%
Fund management	1.51%



To what extent were the sustainable investments with an environmental objective aligned with the EU Taxonomy?

The fund has notmade any sustainable investments with an environmental objective according to the EU Taxonomy Regulation. Theminimumshare of Taxonomy-aligned investments is therefore shown as 0 per cent as at the reporting date.

Did the financial product invest in fossil gas and/or nuclear energy related activities complying with the EU Taxonomy?

[] Yes

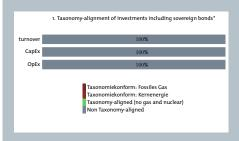
[] In fossil Gas [] In nuclear energy

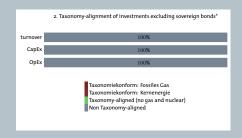
[X] No

Taxonomy-aligned activities are expressed as a share of:

- **turnover** reflects the "greenness" of investee companies today.
- capital expenditure (CapEx) shows the green investments made by investee companies, relevant for a transition to a green economy.
- operational expenditure (OpEx) reflects the green operational activities of investee companies.

The graphs below show in green the percentage of investments that were aligned with the EU Taxonomy. As there is no appropriate methodology to determine the Taxonomy-alignment of sovereign bonds*, the first graph shows the Taxonomy-alignment in relation to all the investments of the financial product including sovereign bonds, while the second graph shows the Taxonomy-alignment only in relation to the investments of the financial product other than sovereign bonds.





* For the purpose of these graphs, 'sovereign bonds' consist of all sovereign exposures.

Enabling activities directly enable other activities to make a substantial contribution to an environmental objective.

Transitional activities are activities for which low-carbon alternatives are not yet available and among others have greenhouse gas emission levels corresponding to the best performance.

What was the share of investments made in transitional and enabling activities?

No investments were made for this fund that flowed into transitional activities or enabling activities. The minimum share of Taxonomy-aligned investments is therefore shown as o per cent as at the reporting date.



What investments were included under "other", what was their purposte and were there any minimum environmental or social safeguards?

"Other investments" included investments that do not contribute to environmental or social characteristics. These include, for example, derivatives, investments for diversification purposes, investments for which no data is available or cash for liquidity management. With the exception of theminimum exclusions that apply to investments for diversification purposes, no minimum environmental or social protection was taken into account in the acquisition of these assets.



What actions have been taken to meet the environmental and/or social characteristics during the reference period?

The fund applied exclusion criteria.

Investments in companies that violate the UN Global Compactwere not considered eligible for investment. The topics of forced labour, child labour and discrimination were also covered in this context. The Best Available Technique (BAT) principle and international environmental legislation, amongst others, were used as assessment guidelines for controversies in the area of environmental

problems. Investments in companies to outlawed weapons (according to the "Ottawa Convention", "Oslo Convention" and the UN conventions "UN BWC", "UN CWC") were notmade. Investments in companies that generate a significant proportion of their turnover from the extraction of oil sands or conversion of coal into electricity are excluded.

For investments in countries, countries with a low sustainability rating were excluded. Dimensions of the assessment included environmental, social and governmental activities that comply within ternational conventions and standards. This was based on an analysis of relevant controversies, such as corruption, environmental pollution or freedom of expression. Countries that violate global norms such as the Freedom House Indexwere also excluded.

The investment fund invests at least 51% of the fund's assets in units of other investment funds that are classified in accordance with Art. 8 or 9 of the Disclosure Regulation.



How did this financial product perform compared to the reference benchmark?

Reference benchmarks are indexes to measure whether the financial product attains the environmental or social characteristics that they promote.

Not relevant for this fund.

How does the reference benchmark differ from a broad market index? Not relevant for this fund.

Howdid this financial product perform with regard to the sustainability indicators to determine the alignment of the reference benchmark with the environmental or social characteristics promoted?

Not relevant for this fund.

How did this financial product perform compared with the reference benchmark? Not relevant for this fund.

How did this financial product perform compared with the broad market index? Not relevant for this fund.